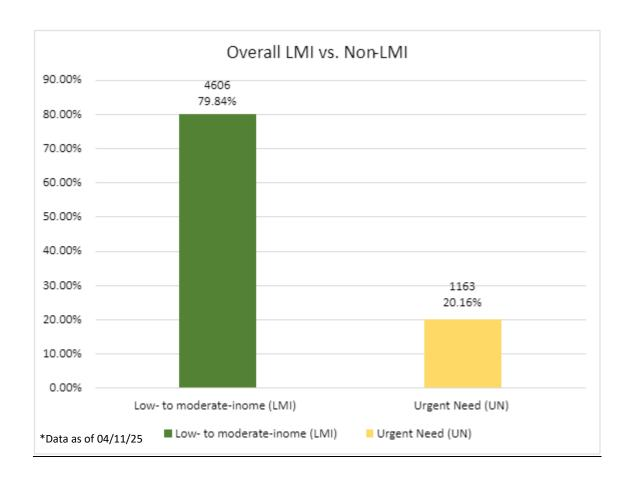
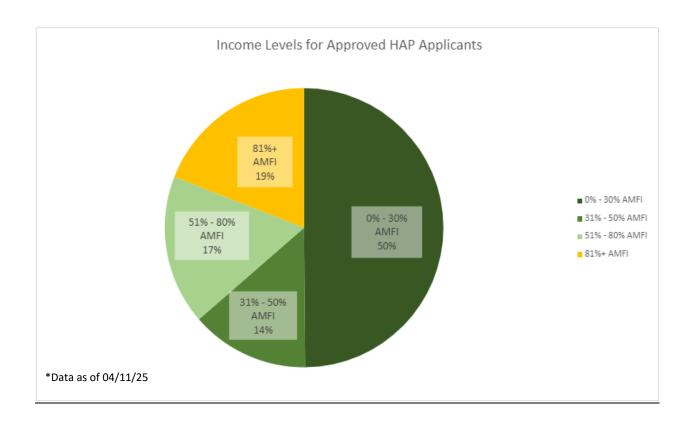
Demographic Information on Homeowner Assistance Program (HAP) Approved Applicants

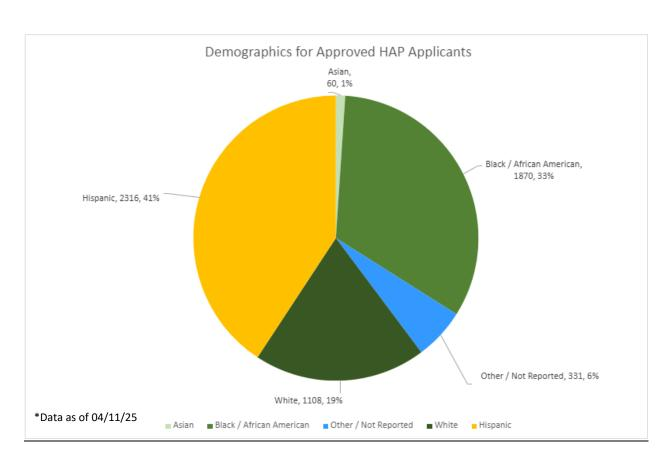
Data as of April 11, 2025

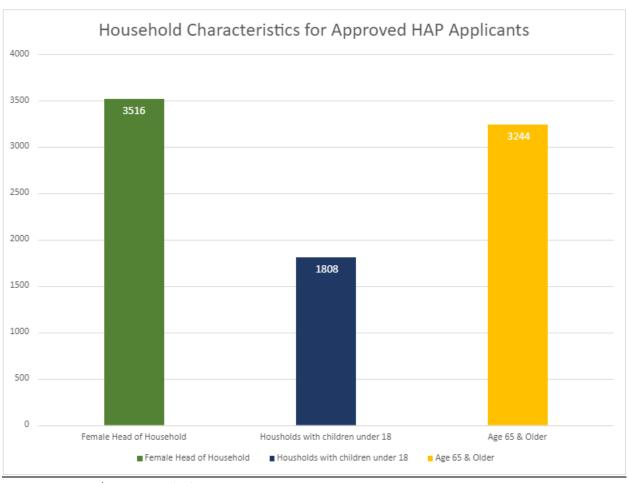
The Texas General Land Office's (GLO) Homeowner Assistance Program (HAP) has successfully reached the hardest hit, low and moderate-income, vulnerable, and historically hard-to-reach families, and individuals as defined by the Fair Housing Act and required by the U.S. Department of Housing and Urban Development (HUD). The charts below represent self-reported income, demographic, and household data. Applicants are not required to identify race, gender, or age. A family is considered low income if their annual income is less than 80% of the area median family income (AMFI) of their county as designated by HUD. Sections in green represent low- to moderate-income families. You can find more information on LMI limits at https://www.huduser.gov/portal/datasets/il.html.

Household and Applicant Demographics – 48 Counties HAP





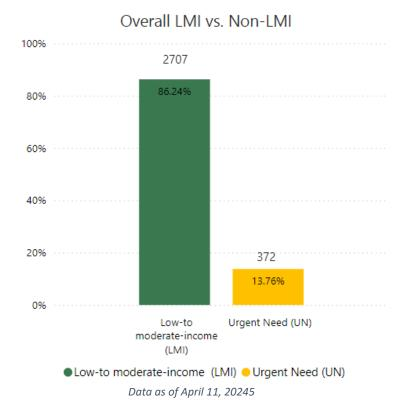




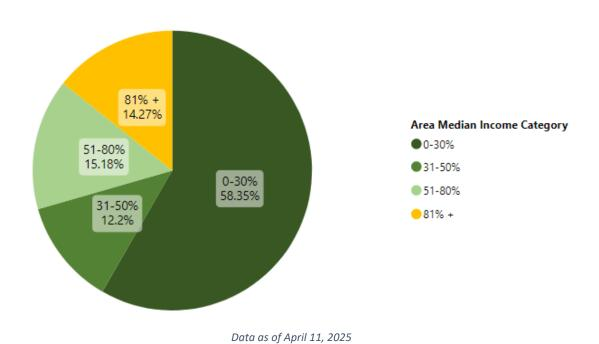
*Data as of 04/11/25

^{*}The individuals represented in this chart may overlap and fall into more than one category.

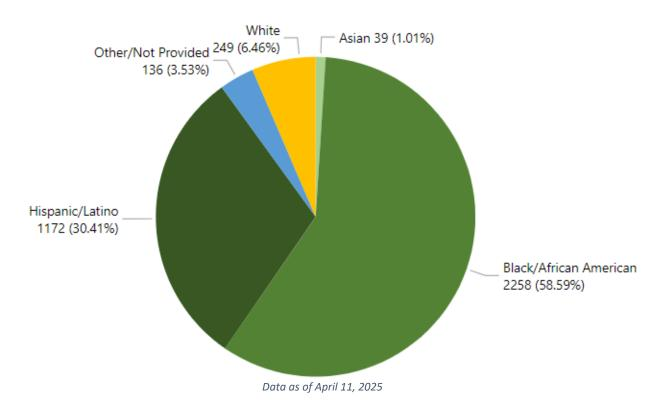
Household and Applicant Demographics - City of Houston HAP



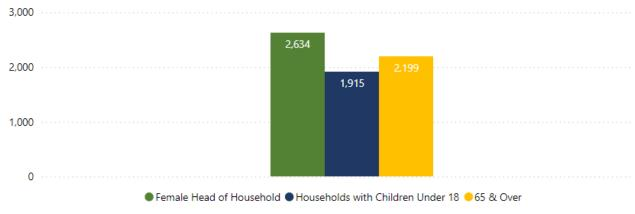
Income Levels for Approved HAP Applicants



Demographics for Approved HAP Applicants

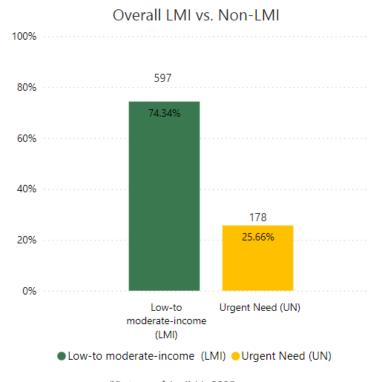


Household Characteristics for Approved HAP Applicants



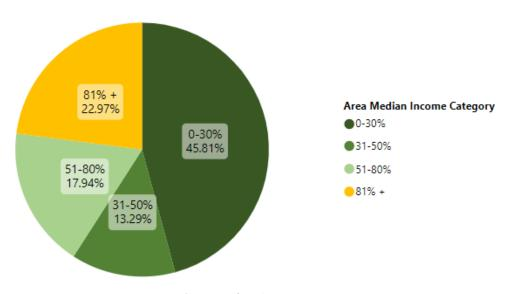
Data as of April 11, 2025
*The individuals represented in this chart may overlap and fall into more than one category.

Household and Applicant Demographics – Harris County HAP



*Data as of April 11, 2025

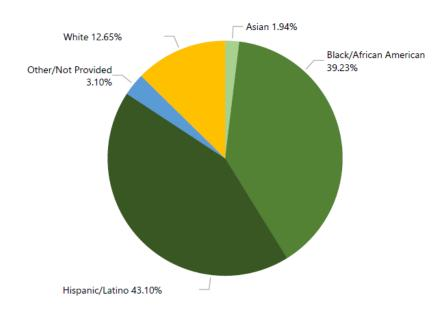
Income Levels for Approved HAP Applicants



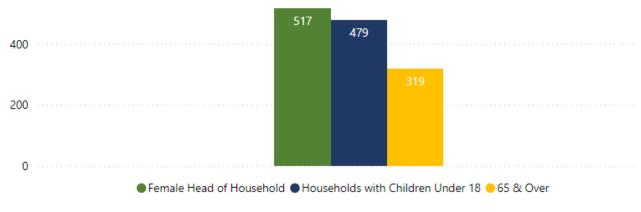
*Data as of April 11, 2025

Figure 1&4: Data as of April 11,2025

Demographics for Approved HAP Applicants



Demographics for Approved HAP Applicants



*Data as of April 11, 2025

*The individuals represented in this chart may overlap and fall into more than one category.